

The Surelok II

Solid and reliable design. The Surelok II is an industry standard clinching machine.

Superior features include

- > 18" or 25" throat
- > Fasten material from 32 gauge up to 14 gauge
- > Fast cycle times
- "Intelligent" safety stroke
- > Adjustable stroke
- > Air powered, requires no electrical hook up
- Upgradeable options

SOLVING METAL FASTENING SOLUTIONS FOR OVER A QUARTER OF A CENTURY



INNOVATIONS IN ENGINEERING

Cincinnati Precision Machinery, Inc. 513-860-4133 cpm@cpmfab.com

SPECIFICATIONS - SURELOK II

Press Design: Solid 3" Steel "C" frame

Features: WAMP pneumatic power unit

Air surge tank and regulator

Foot pedal operated

Stroke: 1" max. (adjustable)

Throat: 18" or 25"

Work Height: 45"

Upper Tooling: E series Urethane Stripper or

P Series Steel Stripper

Adjustable to suit material thickness

Lower Tooling: Die insert on a 2-piece

hardened die plate

Capacity: MAX: Two ply 0.075" mild steel

MIN: Two ply 0.010" mild steel

Cycle Speed: 60-80 cycles/ minute (standard)

Up to 150 cycles/min with HS24V

Air Requirements: 80psi to 125psi

125psi (recommended)

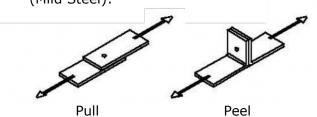
Approx. 5-7cfm (@60-80cpm)

39-55 scfm@100psi

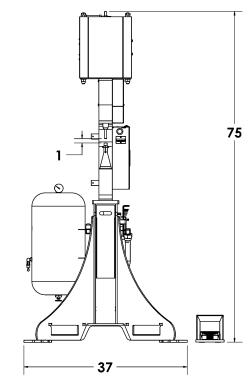
Dimensions:

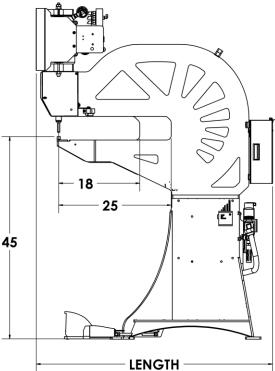
| N 7 | Surelok18 | Surelok25 | |
|--------|-----------|-----------|--|
| Width | 37" | 37" | |
| Length | 45" | 52.5" | |
| Height | 75" | 75" | |
| Weight | 835 lbsm | 1055 lbsm | |

Typical Joint Strengths (Mild Steel):



| Material Thickness | Pull (lbs) | Peel (lbs) | Die Type |
|-----------------------|---------------|---------------|----------|
| 0.075" (14g) | 550 | 225 | #50 |
| 0.060" (16g) | 475 | 175 | #50 |
| 0.050" (18g) | 430 | 150 | #40/#50 |
| 0.040" (20g) | 400 | 120 | #40 |
| 0.034" (22g) | 375 | 100 | #30/#40 |
| 0.028" (24g) | 325 | 85 | #30 |
| 0.022" (26g) | 285 | 70 | #30 |





Pipe diameter Die reach into Pipe

| 3" Ø | 1-3/8" | |
|-------|-----------|--|
| 4" Ø | 3 1/4" | |
| 5" Ø | 5" | |
| 6" Ø | 12-1/4" | |
| 7" Ø | 13-5/8" | |
| 8" Ø | 15-7/8" | |
| 9" Ø | 18-1/8" | |
| 10" Ø | 20-1/2" * | |
| 11" Ø | 22-3/4" * | |
| 12" Ø | 24-1/2" * | |
| | | |